WORKSURFACES

THE

COLLECTION

CONTENTS

WHITE COLLECTION 07

08 Pure 12 Feature Veins 18 Abstract 24 Dappled 30 Reflections

34 NEUTRAL COLLECTION

- 36 Pure 38 Dappled
- 44 Crystallised

44 **GREY COLLECTION**

- 46 Pure
- 50 Abstract Veins 54

BLACK COLLECTION 64

66

74 TIMBER COLLECTION

- Timber 76 79 Timber Endgrain
- Natural Woodgrains 80

82 INGREDIENTS

- 83 Material Characteristics
- 84 The Finer Details
- 85 Service Information 86

EXPLORE OUR QUICK REFERENCE KEY ON THE BACK PAGE TO HELP GUIDE YOU THROUGH THIS BROCHURE

Please note that our bespoke material collection is subject to variations in colour, pattern and texture and whilst every effort has been made to represent materials as accurately as possible, the images in this brochure are indicative only.

Veined, Crystallised and Dappled

Pure, Dappled and Crystallised

Material Finish and Technology

BRING YOUR DREAMS TOLIFE WITH THE WORKSURFACES COLLECTION

Whatever style of kitchen you choose, your worksurfaces have a huge influence on the overall look and feel of your finished design.

Worksurfaces frame the kitchen furniture and can be used to complement or contrast your cabinets, appliances and flooring. As well as adding that all-important wow factor, they should also be hardwearing and practical, so it's important to choose a material that offers extra benefits, such as being heat or scratch resistant.

From quartz to solid surface, you can be as contemporary or classic as you like. We have everything from cool whites to the deepest darkest blacks, as well as the industrial look of concrete and the swirling veins of marble effect.

To bring the warmth of wood into your kitchen, we also have a wide selection of timber tops with a variety of knots, grains and layouts including an on-trend herringbone construction.

Packed with a material mix of textures, patterns and prints, this brochure is full of inspiration and ideas, so take a look at our carefully curated collections that showcase the very best materials from around the world.

Available from a trusted network of independent retailers throughout the UK, our comprehensive collection of bespoke worksurfaces can be perfectly complemented with any style of kitchen.


THE

WORKSURFACES

COLLECTION

WHITE

From the crisp, clean look of Alpine White to the marble veining of Classic Calacatta, this collection is pure and simple; without pigment and without fuss. A classic neutral, the palette evokes images of the stark white of a Greek hilltop village, the creaminess of a pint of milk, or the crunch of fresh snow. A timeless option for any kitchen design - be it classic or contemporary - a white worksurface can create a cool, calming environment.







WHITE PURE SMOOTH AND SEAMLESS

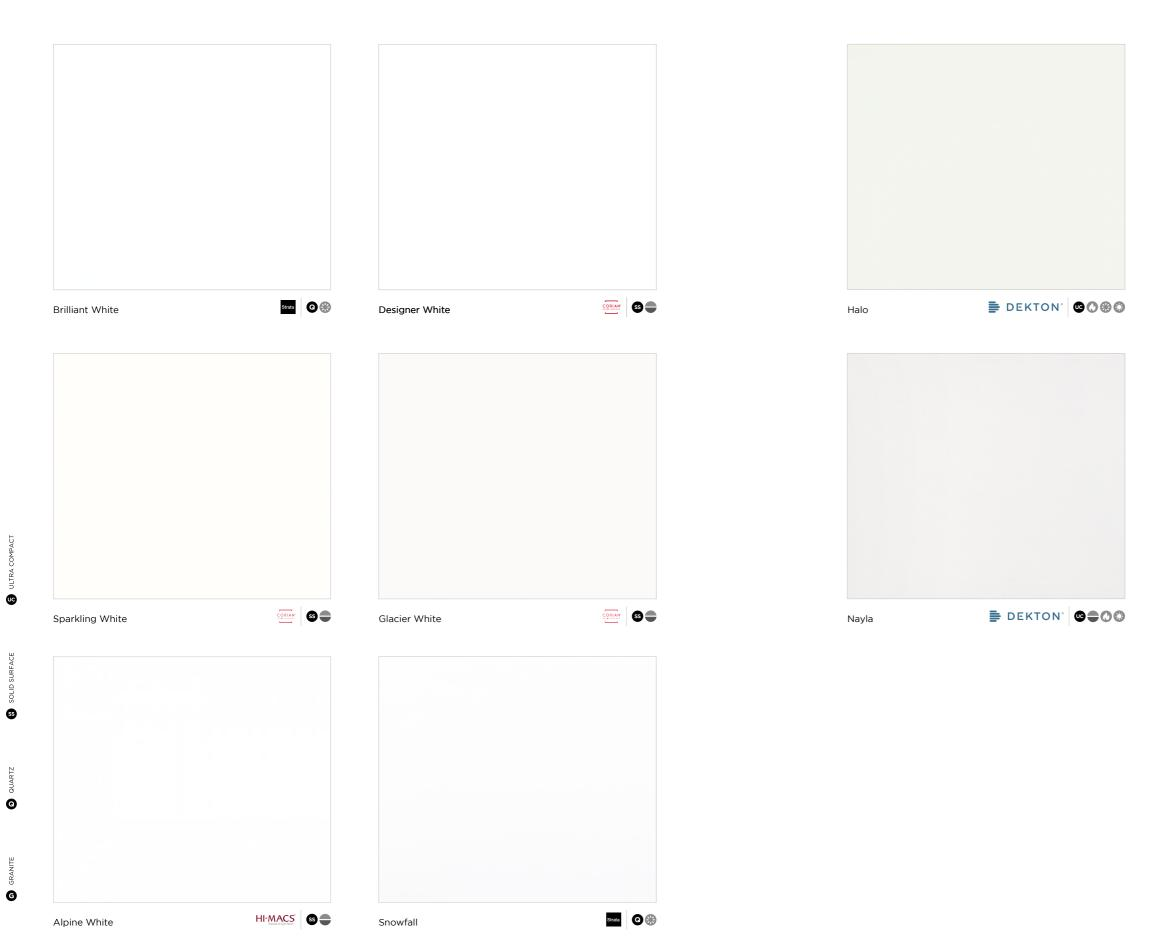
Pure and simple, smooth and sleek, the appeal of the White Pure collection is tactile and luxurious. A simple white surface blends effortlessly into almost any kitchen - whether it be within a minimal white or a monochrome setting, to contrast blocks of striking colour or pattern. A perfect choice to help reflect light and enhance your space, a pure white surface is stunning, whether used on its own, or mixed with other materials.



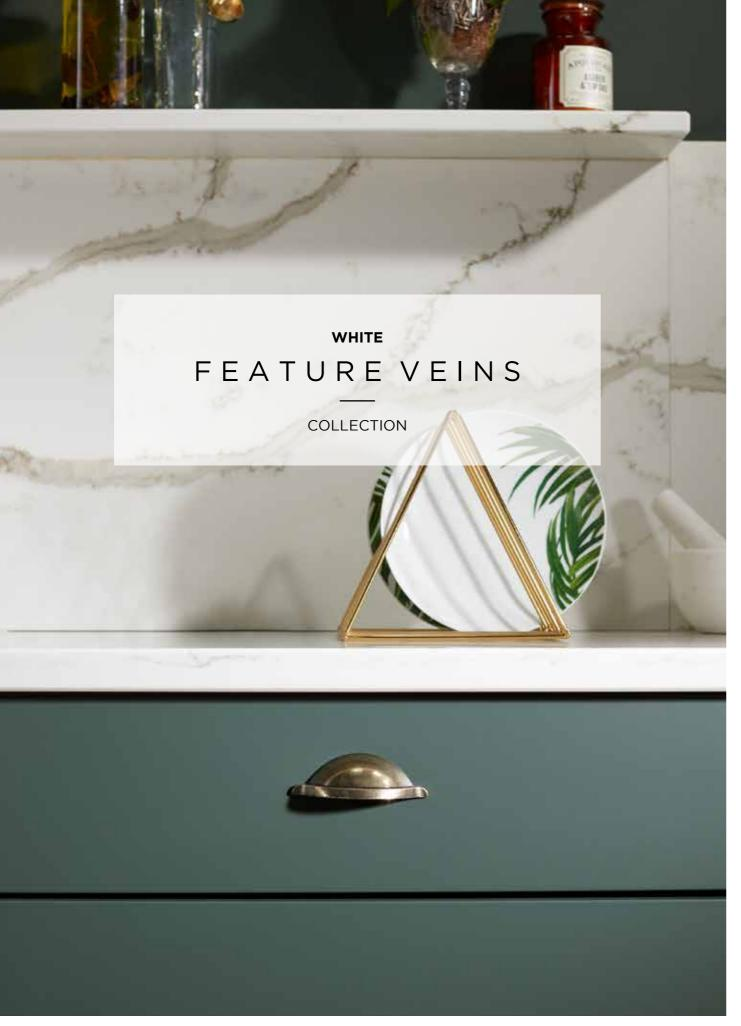
TOP LEFT: Brilliant White worksurface TOP RIGHT: Standard square chamfer profile BOTTOM: Single bowl undermount sink

BRILLIANT WHITE - STRATA QUARTZ

WHITE PURE COLLECTION



Zenith	DEKTON [®]	⋐€0©







WHITE FEATURE VEINS STRIKING AND LUXURIOUS

Emulate the look and feel of natural marble with the vivid, striking veins of this luxurious collection of worksurfaces. Used to create subtle accents, as well as impressive feature areas such as splashbacks, upstands and island units, a marble effect worktop is a timeless choice in any modern or classic setting.





TOP LEFT: Integrated shelf TOP RIGHT: Drainer groove detail BOTTOM: Sink and backsplash



WHITE FEATURE VEINS COLLECTION







Carrara Classic


œ

55

0

G

Strata 🛛 😧



Natura

DEKTON'



Bergen

E DEKTON'

WHITE FEATURE VEINS COLLECTION






Calacatta Gold



EKTON CO







œ

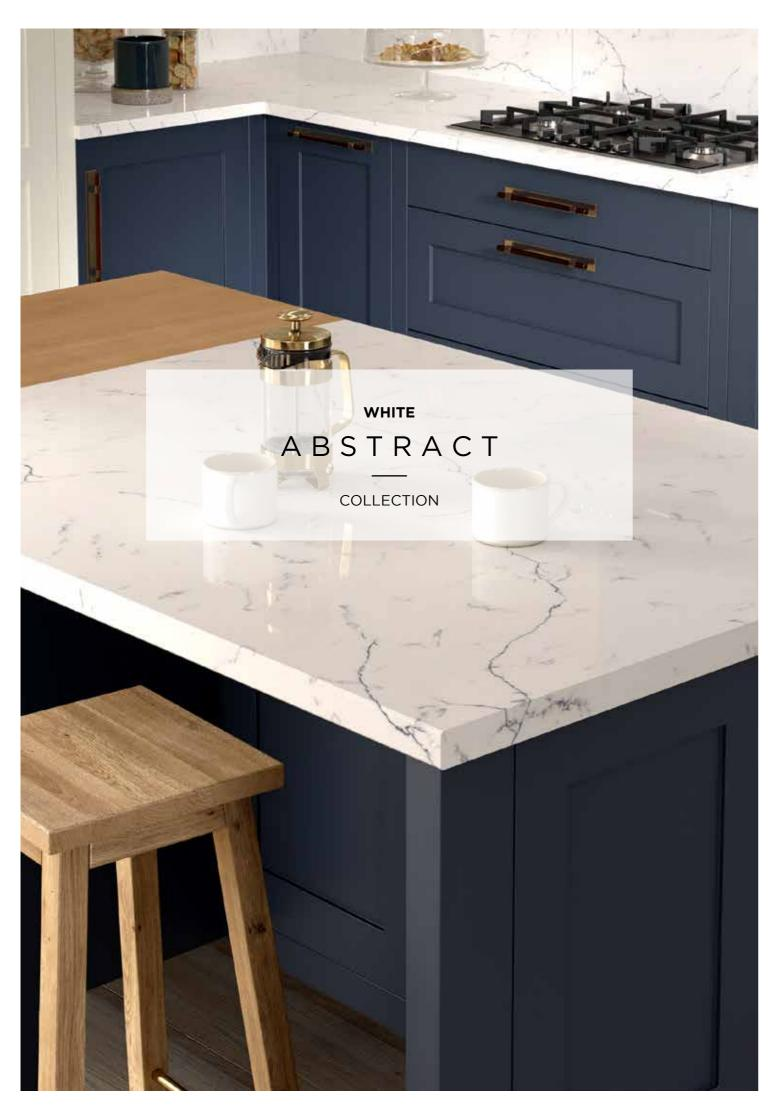
SS

0

G

Tundra

18








WHITE ABSTRACT SUBTLE SOPHISTICATION

A marbled effect offering a subtle and sophisticated look, the White Abstract collection works beautifully in any space. From smooth and silky, highly polished, reflective, or even raw and textured - the choice is yours. These materials also contrast beautifully with a bolder kitchen palette.






<u>TOP LEFT</u>: Standard square chamfer edge profile <u>TOP RIGHT</u>: Sink and upstand <u>BOTTOM</u>: Hob and backsplash



WHITE ABSTRACT COLLECTION



DEKTON' Kairos





Marbled White

UC

55

0

G

Strata



Glacier

DEKTON[™] ©⊘⊛©




White Venato



Carrara Gioia

WHITE ABSTRACT COLLECTION





DEKTON' ©⊘⊛©

Nilium

DEKTON' ©⊘€♡



UC

Z O

.IH M


∧

Щ

G

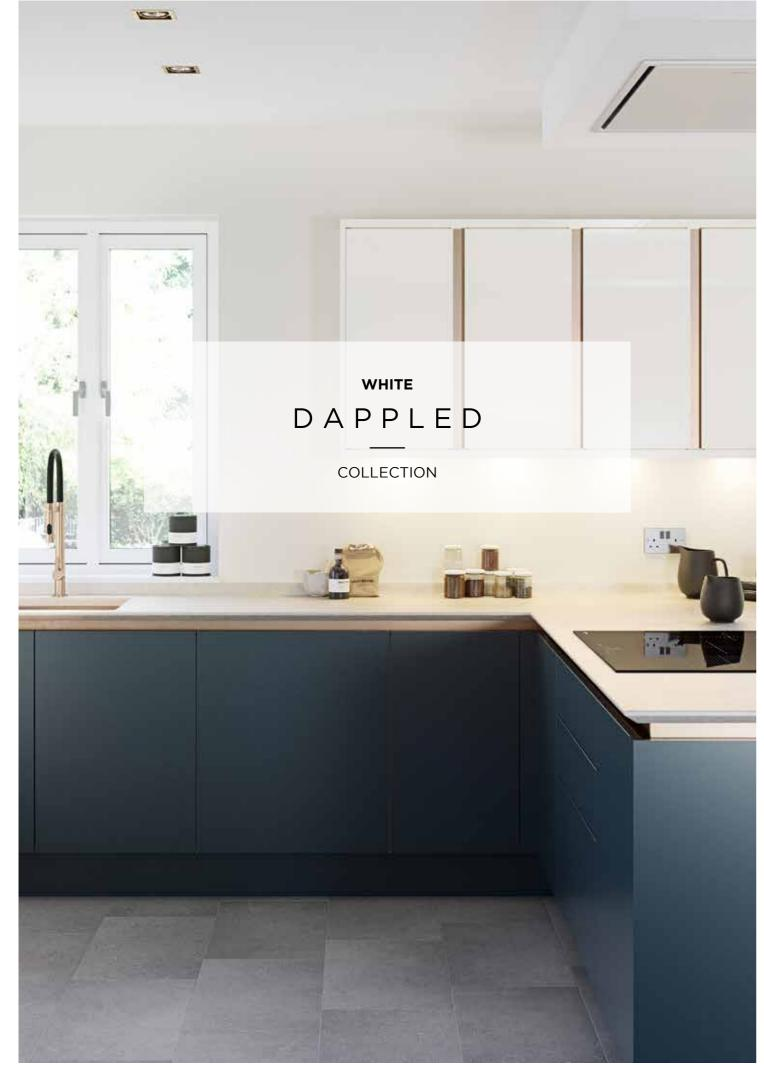


Ice Blue



White Macaubas









WHITE DAPPLED SOFT, MOTTLED AND MESMERISING

From the rich detail of Bianco Sardo to the swirls of the creamy coloured Fiord, these materials can enrich any kitchen design, enhancing the look through pattern and form perfect for injecting depth and sophistication.

24



<u>TOP LEFT</u>: Small upstand and integrated hob <u>TOP RIGHT</u>: Shark nose profile <u>BOTTOM</u>: Undermount sink with small upstand

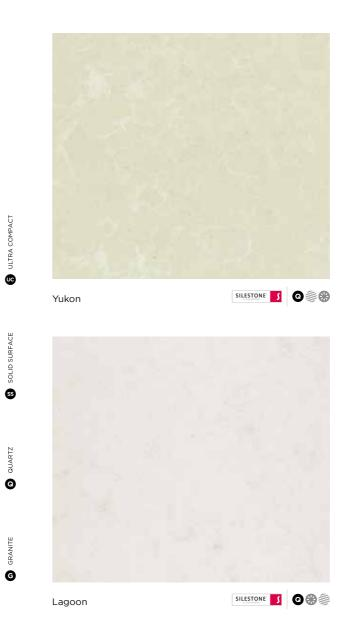


WHITE DAPPLED COLLECTION



Elegant Cream

Strata Q 🛞





Lunar

DEKTON[®] ■ O S S O



Blanc Concrete

DEKTON.



WHITE DAPPLED COLLECTION





Bianco Sardo

Strata G 🛞



Sinuous White Polished


Strata G 🛞





SS

G



Luna Pearl

Strata 🕢 🛞



Colonial White

Tambora

Strata G 🛞



Bianco Cigno









WHITE REFLECTIONS TIMELESS GLAMOUR

With elements of fine crystal to create a reflective finish, these materials add a touch of glamour and depth for timeless sophistication. Working wonderfully in a well-lit room, any lighting will play beautifully across these surfaces, creating different moods at different times of the day.



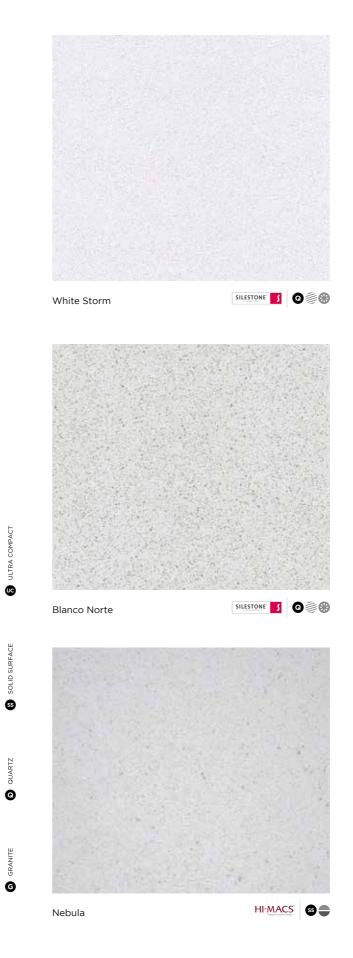
NB - material contains sparkle elements that can not be replicated in print

<u>TOP LEFT</u>: Flat polished edge profile <u>TOP RIGHT</u>: Morning Frost swatch <u>BOTTOM</u>: Morning Frost with integrated hob MORNING FROST - STRATA QUARTZ





WHITE REFLECTIONS COLLECTION






Morning Frost NB - material contains sparkle elements that can not be replicated in print



Blanco Maple


SILESTO 0






NEUTRAL

Inspired by the natural world, this palette features a warm and inviting aesthetic. A collection of rich earthy tones, featuring bold stone grains, translucent crystallisation and refined veining. Timeless and enduring, neutral worksurfaces effortlessly create a welcoming space.



NEUTRAL PURE COLLECTION





Warm Clay

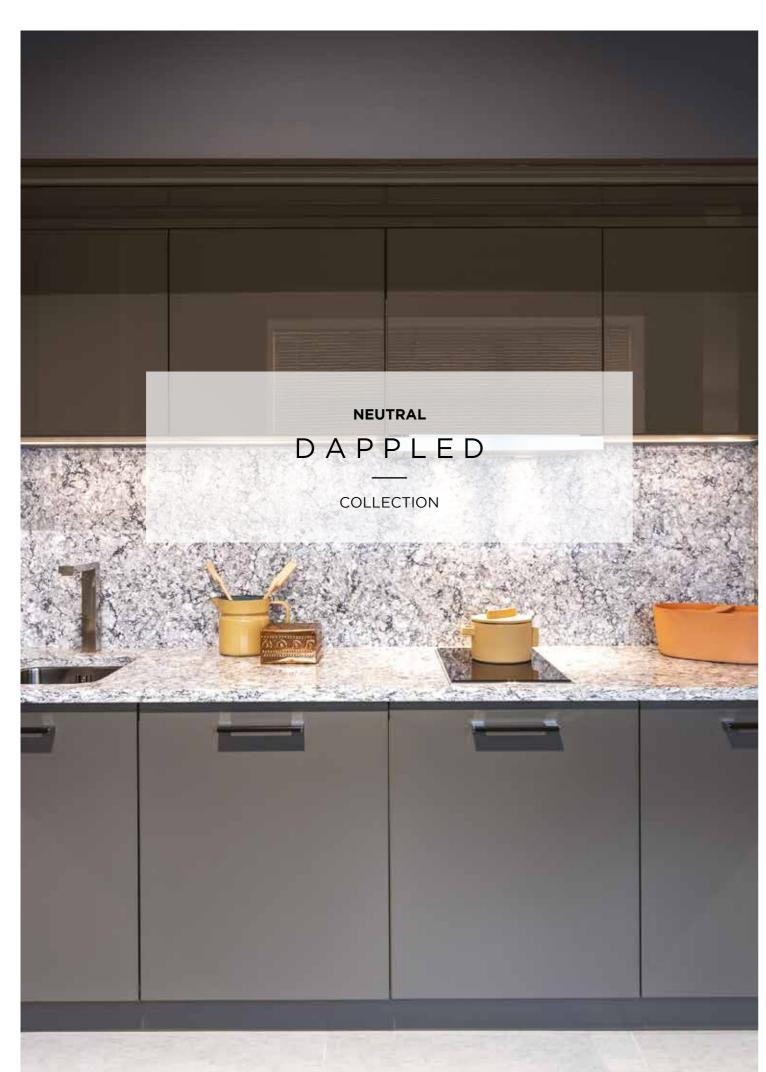
Strata

NEUTRAL PURE CRISP, CLEAN LINES

With its gentle palette of earthy, sandy hues, and crisp, clean lines, our pure neutral collection helps to inject warmth and a sense of calm into your space. Providing a pure canvas to build upon, this collection leaves you free to play with other accent colours and eye-catching finishes in the rest of your room. A worksurface that is simply elegant and enduring, no matter how you choose to style it.



THE







NEUTRAL DAPPLED ABSTRACT AMBIENCE

The neutral tones of this collection embody a varied assortment of patterns, textures and muted industrial finishes. Ideal for smaller spaces and compact kitchens, these surfaces are perfect for creating a feature area without overwhelming the rest of your interior scheme.





<u>TOP LEFT:</u> Undermount sink <u>TOP RIGHT:</u> Tropical Storm swatch <u>BOTTOM:</u> Full wall cladding

NEUTRAL DAPPLED COLLECTION

NEUTRAL DAPPLED COLLECTION







Arga

DEKTON'

DEKTON' €0000

Tropical Storm

Strata





Arrowroot



Gada

DEKTON'



SS

0

G

œ





69 🚍



Bianco Antico



Ivory Fantasy

Strata G 🛞



Eternal Emperador



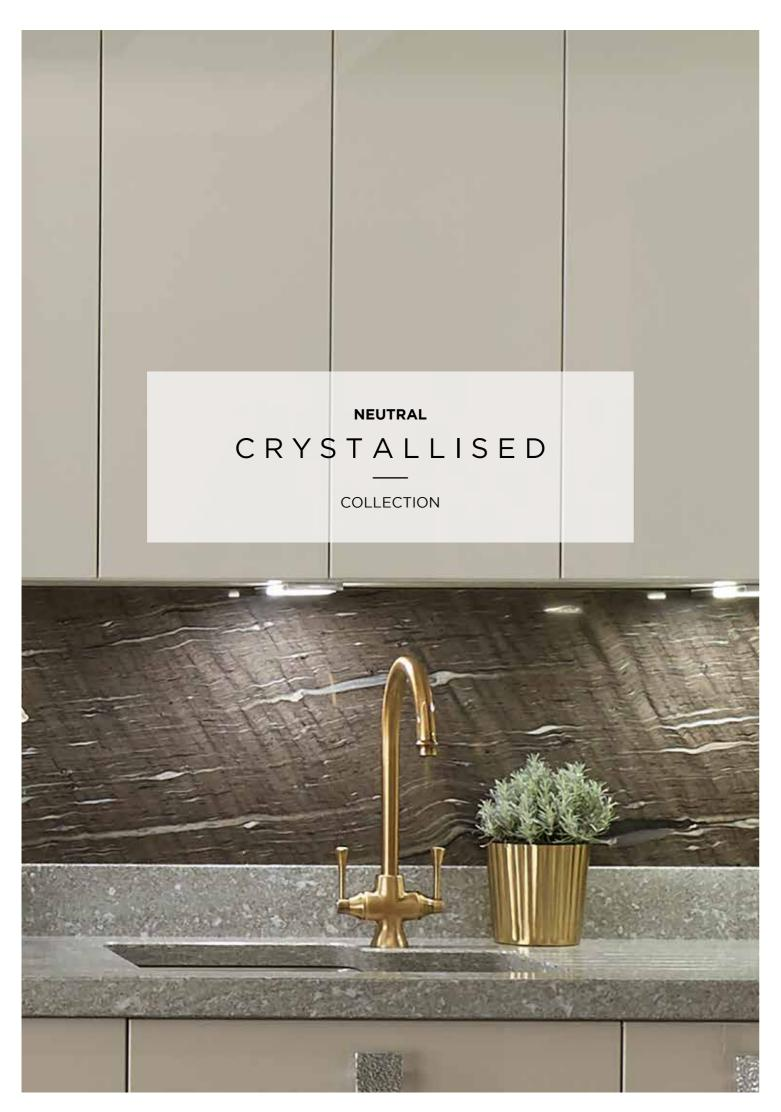
Elegant Clay



Hail Storm

Strata 🗿 🛞





NEUTRAL CRYSTALLISED COLLECTION



Phoenix Sand

Strata 🛛 🖓



Night Storm


Strata



Rippled Mink

Strata G 🛞





Lundhs Antique




GREY

When there is need for instant impact without drama, our stunning Grey collection combines the raw, textural appeal of natural stone surfaces with the inherent beauty in all their many forms. Effortlessly elegant, this collection expertly harnesses the industrial trend with its brutalist concrete effects while also offering glamorously rich tones for a luxe look.

WORKSURFACES









GREY PURE EFFORTLESSLY ELEGANT

Providing the perfect palette for a warm, sleek and seamless look, our Grey Pure range of worksurfaces is elegantly understated, offering the perfect backdrop for statement patterns and prints. Functional and forward-thinking, it's a timeless material that will retain its refined look.






<u>TOP LEFT</u>: Standard square chamfer edge profile <u>TOP RIGHT</u>: Sink and hob worksurface run <u>BOTTOM</u>: Ash Grey mixed with White Venato upstand

GREY PURE COLLECTION






Ventus

Splendor

DEKTON' €080



DEKTON[®] **©⊘⊛⊘**



DEKTON'





PURE

œ

ACE

SOLID S **S**5

0

G

Galema

Blaze










GREY ABSTRACT VEINS SOPHISTICATED STATEMENT

This sophisticated abstract collection, makes an instant statement and focal point in any space. The collection contrasts from feature veining, to a palette of industrial undertones. A worksurfaces range that brings opulent personality to any room.

50



<u>TOP LEFT:</u> Undermount sink and upstand <u>TOP RIGHT:</u> Standard square chamfer edge profile <u>BOTTOM:</u> Upstand and corner detail



GREY ABSTRACT VEINS COLLECTION



*


œ

55

0

G

Korso




DEKTON'



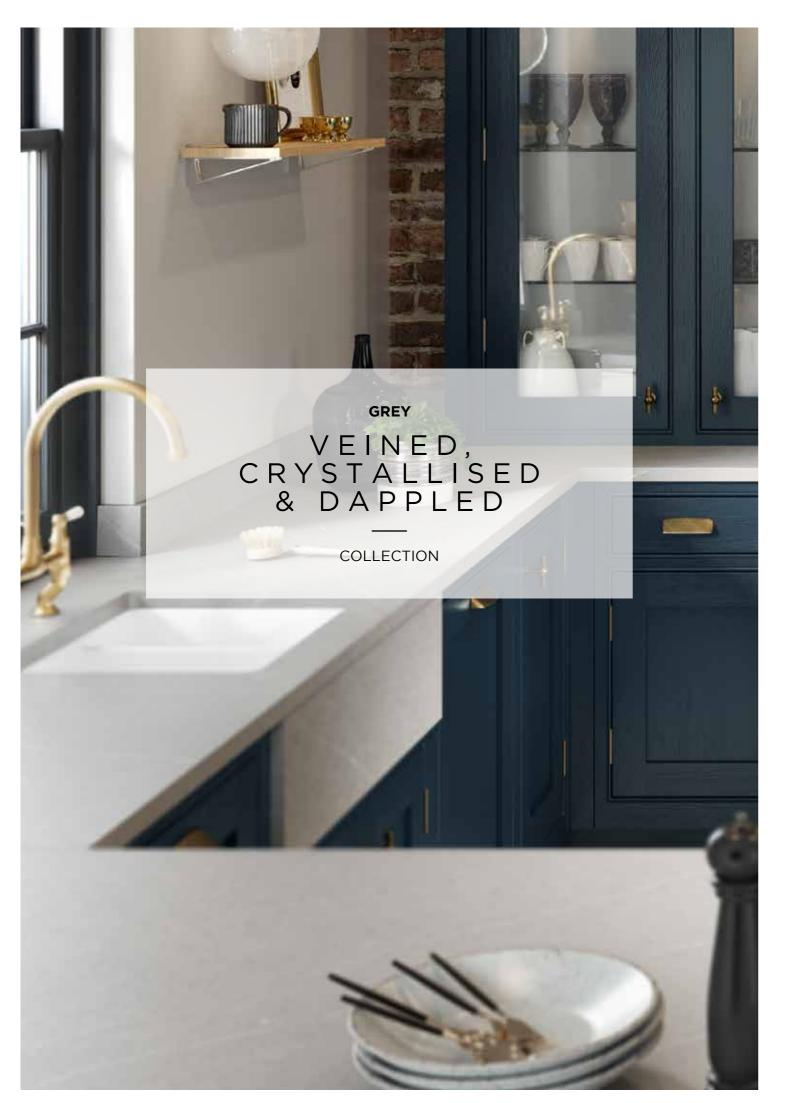
Keon



Kira



Silver Waves








GREY VEINED, CRYSTALLISED & DAPPLED URBAN CHIC

Grey is a tasteful tone in any space. This collection is elevated by the addition of veining details, dappled effect and crystallisation. Our veined range has a timeless appeal and is contrasted by our crystallised collection's three dimensional reflective material. The neutral stones range from concrete effects with their raw, urban appeal to the more solid looking slate style in blocks of bold colour.

4

TOP LEFT: Flat polished profile TOP RIGHT: Eternal Serena swatch BOTTOM: Feature downstand sink



GREY VEINED COLLECTION



Grey Onyx

UC

55

0

G





TΗE





Marbled Grey

Strata Q 🛞



GREY DAPPLED COLLECTION





*

55

0

G

Vegha





Frosty



Soke




Bianco Nube

GREY DAPPLED COLLECTION









Radium

DEKTON'

*

œ

Milar



DEKTON'



Bromo

DEKTON' € C ⊕ €



G

Laos



DEKTON[®] **©⊘⊕⊘**♦



DEKTON' © ♥●●◆

60



Orix

DEKTON' ©∂€©♦

GREY CRYSTALLISED COLLECTION





Gris Sylvestre

Strata G 🛞














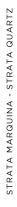
õ

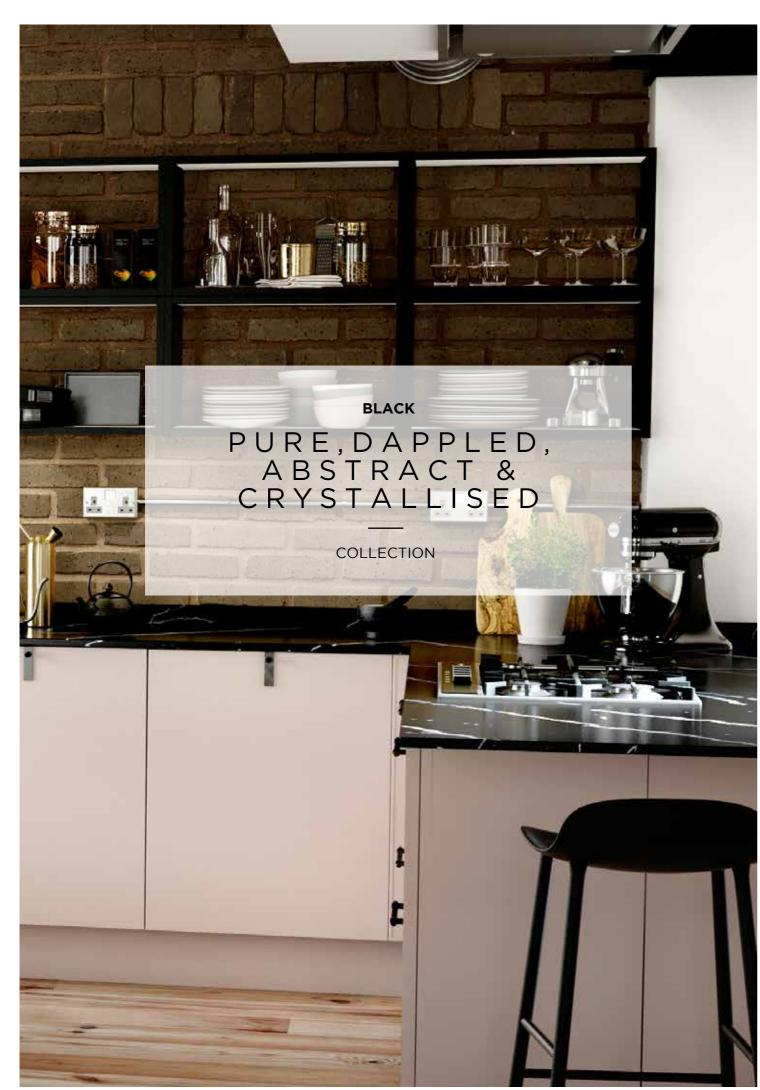
0

G

œ











BLACK PURE, DAPPLED, ABSTRACT & CRYSTALLISED BOLD SOPHISTICATION

For a worksurface with instant impact the minute you enter the room, a textural black palette brings a bold look into any space. Elegant and timeless, the powerful, intense shades of these deepest darkest blacks are highlighted with specks of crystal or marble vein effects. Use as a feature area on an island unit or peninsular, contrast with neutral coloured furniture and flooring or complement with the latest matt black appliances, sinks and taps.

PLED,

DAPF

BLACK

COLLECTION -

WORKSURF

TOP LEFT: Worksurface corner detail TOP RIGHT: Strata Marquina swatch BOTTOM: Undermounted sink with small upstand





BLACK ABSTRACT VEINS & PURE COLLECTION



Ebony

Strata



Marbled Black


UC

55

0

G

Strata 🛛 🛞



Black Linen

Strata G



Kelya

DEKTON'



Strata Marquina

BLACK PURE COLLECTION





Premium Black

Strata G 🛞

Sirius

PURE

BLACK

COLLECTION

THE WORKSURFACES



SOL **S**


0

G

Ю







Midnight



Lundhs Blue

L 60800



Lundhs Emerald

L



Steel Grey




Indian Black Pearl

Strata G 🛞



Deep Night Sky

BLACK FEATURE VEINS COLLECTION





Black Beauty

Graphite Pearl

Orinoco




SS

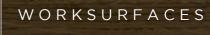
0

G

Black Cosmic

Strata G 🏵 🖸






TIMBER

THE

Bring the natural, organic beauty of a wooden worksurface into your kitchen. Ideally suited to any style - contemporary, classic or country a timber surface adds warmth, calm and character to a room. Perfect for complementing a neutral interior, as well as providing impact in a modern design, its ingrained imperfections enhance the uniqueness and individuality of this natural material. Go for a rich, dark wood for depth, or keep it light and airy with a blonde timber finish.







TIMBER NATURAL WOODGRAIN

Our wooden worksurfaces make fantastic features within any kitchen design, adding texture and depth with natural graining, knots and linear, or on-trend herringbone construction. The variety of timber tones and styles available creates the perfect opportunity for mixing materials and it also works wonderfully as a statement piece, such as a practical butcher's block at the end of an island unit. The result is truly organic, natural and inherently beautiful.

TOP LEFT: Shark nose edge profile on breakfast bar TOP RIGHT: Drainer groove detail BOTTOM: Endgrain chopping board



TIMBER ENDGRAIN COLLECTION



Ash

Strata



Oak and Wenge

Strata



Strata End Grain

Strata



Oak End Grain

Strata

Ū



Rubberwood

Strata

NATURAL WOODGRAIN





Iroko Herringbone

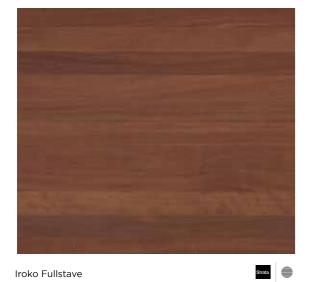
Iroko





Strata Oak

Strata



Iroko Fullstave



Rustic Oak



Bamboo



Prime oak



Oak Herringbone

Strata Select

Strata



Strata





Strata Salvage



Walnut

YOUR WORKSURFACE

INGREDIENTS

Your worksurface will instantly become the most-used element of your new kitchen design, so selecting the right material, finish and thickness for your needs is essential. Once you've chosen the colour and pattern, consider the characteristics and technological benefits to ensure you pick the perfect solution. Finishing touches add personality and character to the room, so take time to complement your worksurface with the optimum sink, drainer and edge profile to really enhance your kitchen design.



MATERIAL CHARACTERISTICS





Our bespoke quartz worktops are man made from a mixture of colour pigments, resin and pure natural quartz. This material has been specially developed for a kitchen application. Quartz is more consistent than granite, and is durable, stable

0 🛛 🖉 🖉 🏺 🕥 🕒

and resistant to chemicals.

UC ULTRA COMPACT

A clean surface that is nice to touch and resistant to all the daily grind that takes place in a kitchen. It is an ultra-sophisticated material for busy everyday life. Characteristics include; uniform finish, unique palette, tolerance to high temperatures and scratch & stain resistant.

⊛ ● ● ⊜ ⊘ ⊗ ○

NGREDIENTS



Rock, cut from its natural state, Granite is a very strong material which is naturally durable. Every surface pattern is unique.



Ø TIMBER

Every timber surface is unique with multiple possibilities for design and composition. It is tactile, and brings a natural beauty and warmth to any kitchen.

SS SOLID SURFACE

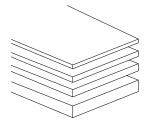
Perfect for that continuous look, flexible enough to create organic worktop shapes, with totally integrated sink options as a seamless part of your worksurface. Available in a wide selection of colour and pattern.

INGREDIENTS

THE FINER DETAILS

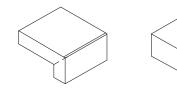
The detail you choose can add impact to your chosen surfaces. Speak to your worksurface retailer to see all of the options available.

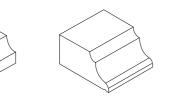
THICKNESS STYLE



Once you have chosen your material then look at your thickness options.

EDGE STYLE



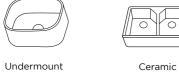


Modern Collection

Classic Collection Traditional Collection

SINK STYLE

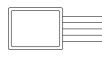








DRAINER STYLE



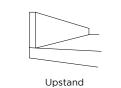


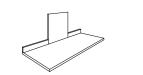
Flared

Track



UPSTAND AND BACKSPLASH














Downstand

Taper

Recessed







TEMPLATING SERVICE

To ensure precise and accurate cutting of worksurface materials, we will visit your home to provide a digital templating service. In preparation for the templating service we ask you to follow guidance from your retailer.

BESPOKE MANUFACTURING

With a consistent first class finish, and the capability to work with a selection of materials, we have the manufacturing facility to bring your design to life.

NGREDIEN-

EXPERT INSTALLERS

Our experienced team of installers will deliver and fit your worksurface. Our team will also advise you on how to clean and care for your chosen worksurface.

AFTERCARE AND MAINTENANCE

You'll be reassured to know that from the date the installation is complete and signed off, we automatically guarantee the registered owner of the installed worksurface against manufacturing defects for a period of up to 10 years.

INGREDIENTS

MATERIAL FINISH

0 LEATHER FINISH

A matt textured surface which replicates the finish of natural leather. The surface may vary depending on the material it is applied to.

RAW FINISH

A natural organic finish which has a slight rough textured surface. It works well to replicate natural stone and industrial surfaces such as concrete.

SMOOTH/SILK FINISH

An engineered surface available in Ultra Compact and Solid Surface materials, offering the perfect balance between a matt and a highly polished finished.

()POLISHED FINISH

A classic finish which intensifies the colour, clarity and shine of the surface.

Ľ SUEDE FINISH

A matte textured finish with a unique soft touch that offers a high-quality consistent colour.

VOLCANO FINISH

Like volcanic lava this soft rustic texture creates a smooth undulating surface.



Unlike the smooth level surface of polished, the natural high and low points of this material are accentuated with a final polish on the high points.

TEXTURED FINISH

An etched patterned surface adding dimension and visual impact, specifically to solid colours.

MATERIAL TECHNOLOGY

(D) N-BOOST TECHNOLOGY

The latest technology that improves the DNA of worksurfaces, making it easier than ever to maintain and clean. Outstanding resistance to stains, extraordinary shine and colours are intense and long lasting.

OUTDOOR USE

Suitable for multiple applications, including outdoor areas, due to its high resistance to UV light and durability.



FULL STAVE CONSTRUCTION

Full Stave materials run the full length of the worksurface, meaning that there are no visible joints.

END GRAIN

An end grain material constructed for impact. Designed for chopping boards and butcher block applications. End grain designs can vary.

HEAT PROOF TO 300°

Withstands high temperatures without burning, scorching or cracking. Hot pans and appliances can be placed directly on the surface without the worry of any damage occurring to the worksurface.

FINGER STAVE CONSTRUCTION

Created from relatively short thin staves of wood which are bonded together by glue. Joints are visible.



BLOCK STAVE CONSTRUCTION

Created from short thin staves of wood which are bonded together by glue. Joints are visible in a V-shaped constructions.



WORKSURFACES

PWS, Station Road, Aycliffe Business Park, Newton Aycliffe, Co. Durham, DL5 6EQ

www.pws.co.uk Autumn 2019